C6A2G-STH

Air Engaged Friction Clutch Through Shaft Bored, Pilot Mount



Minimum Sprocket Sizes

Chain Size	50	60	80	100
Minimum Teeth	34	29	23	19

Engagement/Disengagement

Air/Spring

Facing Type

High Coefficient

Torque @ 80 PSI - Dynamic

5,397 Pound Inches

Minimum Engagement Pressure

4 PSI

Maximum Operating Pressure

80 PSI

Maximum RPM

1,750

Bore Range with Standard Keyway

1.375 (35) to 2.000 (52) Inches (mm)

Air Volume New

1.54 Cubic Inches

Air Volume Worn

9.40 Cubic Inches

Finish

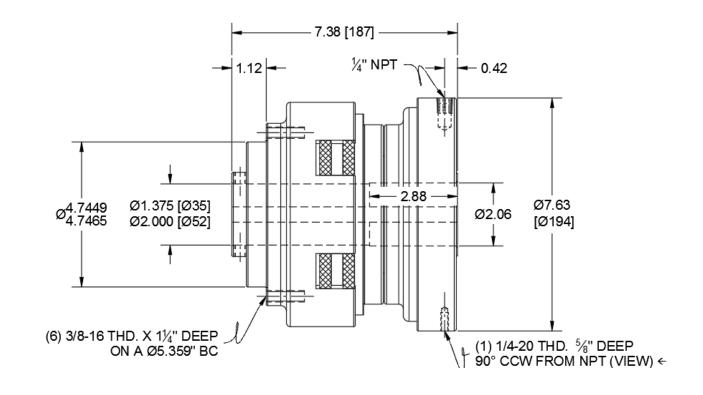
Aluminum

Open or Enclosed Construction

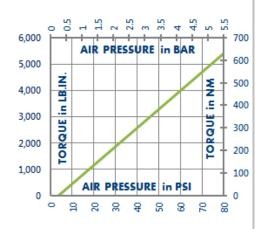
Open

Shipping Weight

35 Pounds



TORQUE vs. AIR PRESSURE



NEW vs. BURNISHED TORQUE

The torque output of a new friction brake or clutch can be up to 40% less than the published torque rating. To achieve full design torque, a unit must be cycled under load to burnish the friction surfaces. The exact number of cycles varies by application.

When calculating required torque always use a safety factor of 1.5 to 2. It is not recommended to select a product for use at its maximum rated torque for continuous duty.

PRODUCT SELECTION

Torque capacity is only one factor to consider when making a product selection. Ensure that you will have the right product for the job by contacting our engineering department for application review and selection assistance.

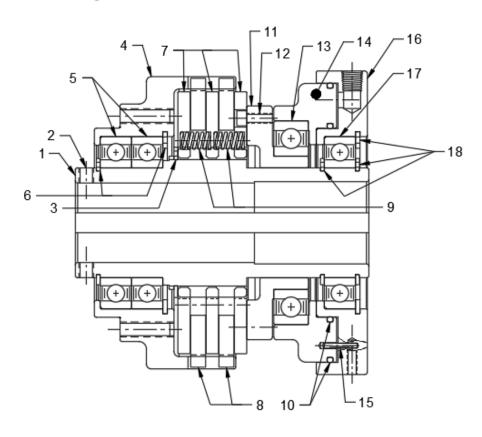


1580 Lake Street Elmira, NY 14901 USA 859-291-0849 machiii.com

engineering@machiii.com

C6A2G-STH

Parts Diagram



	Г		
REF#	DESCRIPTION & PARTS INCLUDED	QUANTITY	KIT NUMBER
	DRIVE HUB KIT		C6A2G-STH-HUBK
1	Drive Hub	1	Specify Bore Size When Ordering
2	Set Screw	2	
3	Retainer Ring	1	
	SLEEVE KIT		C6A2G-STH-SLVK
4	Sleeve	1	
5	Bearing	2	
6	Retainer Ring	2	
	DRIVE DISC KIT		C6A2G-STH-DRDK
7	Drive Disc	3	COAZO-STII-DRDR
		<u> </u>	
	REPAIR KIT		C6A2G-STH-RPRK
8	Friction Disc	2	
9	Coil Spring	6	
10	O-Ring	2	
	PISTON KIT		C6A2G-STH-PSTK
11	Cone	1	
12	Screw	1	
13	Bearing	1	
14	Piston	1	
	CYLINDER KIT		C6A2G-STH-CYLK
15	Pin	2	COAZO-SIII-CIER
16	Cylinder	1	
17	Bearing	1	
18	Retainer Ring	3	
10	Tretainer King	J	

PARTS KITS

The *Repair Kit* contains common wear items for this product. Users are encouraged to stock one or more repair kits considering the number of units installed and the potential downtime if machinery on which the unit is installed is critical equipment. To obtain current pricing and lead time for parts kits, contact customer service.

orders@machiii.com

ADDITIONAL PRODUCT INFORMATION

For illustrated guides showing how Mach III products work, selection guidelines, product manuals, and installation and use recommendations:

https://machiii.com/resources/how-our-products-work

For information about how to order, return policy and warranty information:

https://machiii.com/resources/how-to-order



859-291-0849 machiii.com engineering@machiii.com